

We thank you for your time spent taking this survey. Your response has been recorded.

Below is a summary of your responses

**Download PDF** 

This survey is to be completed by all CACREP-accredited programs and must be submitted by December 31, 2023. NOTE: All data for this report should be from Academic Year 2022-2023. If you have any questions or need assistance in completing this survey, please contact the CACREP office at 703.535.5990 or cacrep@cacrep.org.

## Institution Name:

San Francisco State University

## Institution Type:

Public

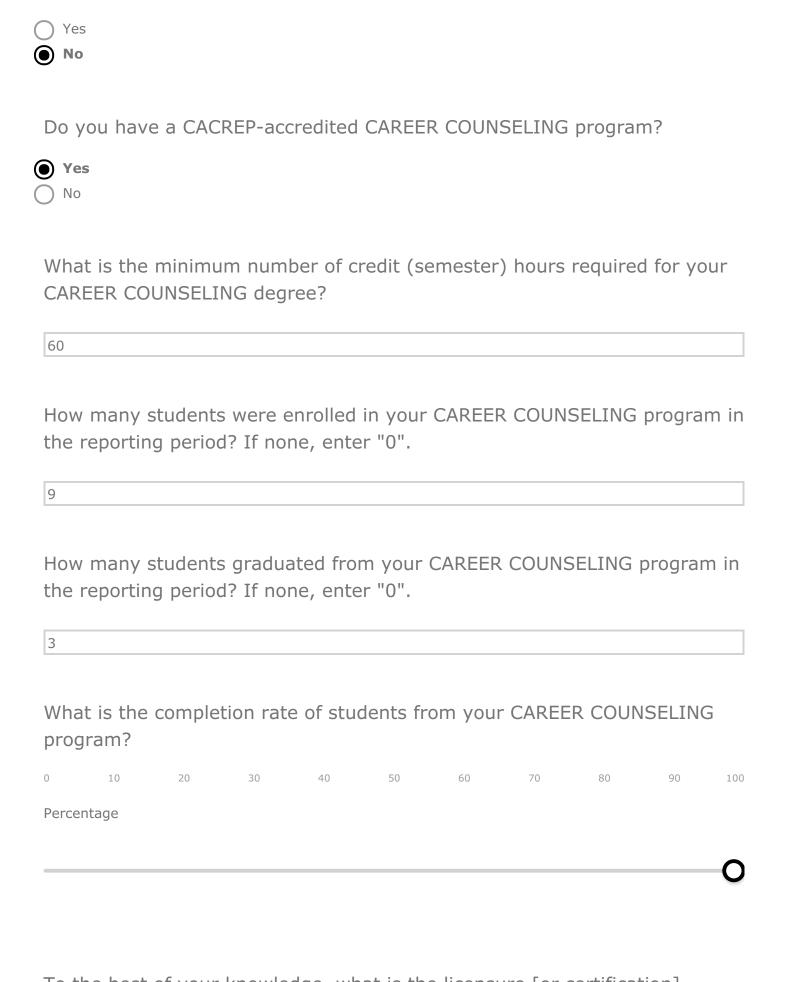
Non-Profit Private

For-Profit

## Institution's Headquarters

California

Do you have a CACREP-accredited ADDICTION COUNSELING program?



To the best of your knowledge, what is the licensure [or certification] examination pass rate of students graduating from your CAREER COUNSELING program?

	No Exam
	1-11%
	12-20%
	21-30%
	31-40%
	41-50%
	51-60%
	61-70%
	71-80%
	81-90%
	91-100%
fro en	the best of your knowledge, what is the job placement rate of graduates om your CAREER COUNSELING program who were actively seeking apployment?
0	10 20 30 40 50 60 70 80 90 100
Per	rcentage
_	
D.	a view have a CACDED accordited CLINICAL MENTAL LIEALTH COLINICALING
	o you have a CACREP-accredited CLINICAL MENTAL HEALTH COUNSELING
pr	ogram?
	Yes
_	No
W	hat is the minimum number of credit (semester) hours required for
ус	our CLINICAL MENTAL HEALTH COUNSELING degree?
60	
На	ow many students were enrolled in your CLINICAL MENTAL HEALTH
110	on many stadents were employed by your children the little the little

39

COUNSELING program in the reporting period? If none, enter "0".

COUNSELIN	lG progr	am in t	he repo	rting pe	riod? If	none, e	nter "0	".	
8									
What is the HEALTH CO				dents fr	om youi	r CLINIO	CAL MEI	NTAL	
0 10	20	30	40	50	60	70	80	90	100
Percentage									
									)—
examination HEALTH CO  No Exam  1-10%  11-20%  21-30%  31-40%  41-50%  51-60%  61-70%  71-80%  81-90%	•			gradua	ting fror	n your (	CLINICA	AL MEN	ΓAL
91-100%									
To the best	of your	knowle	dge, wh	at is th	e job pla	acemen	t rate of	f gradu	ates
from your C	CLINICAL	L MENTA	AL HEAL	TH COL	JNSELIN	lG progi	ram wh	o were	

60

70

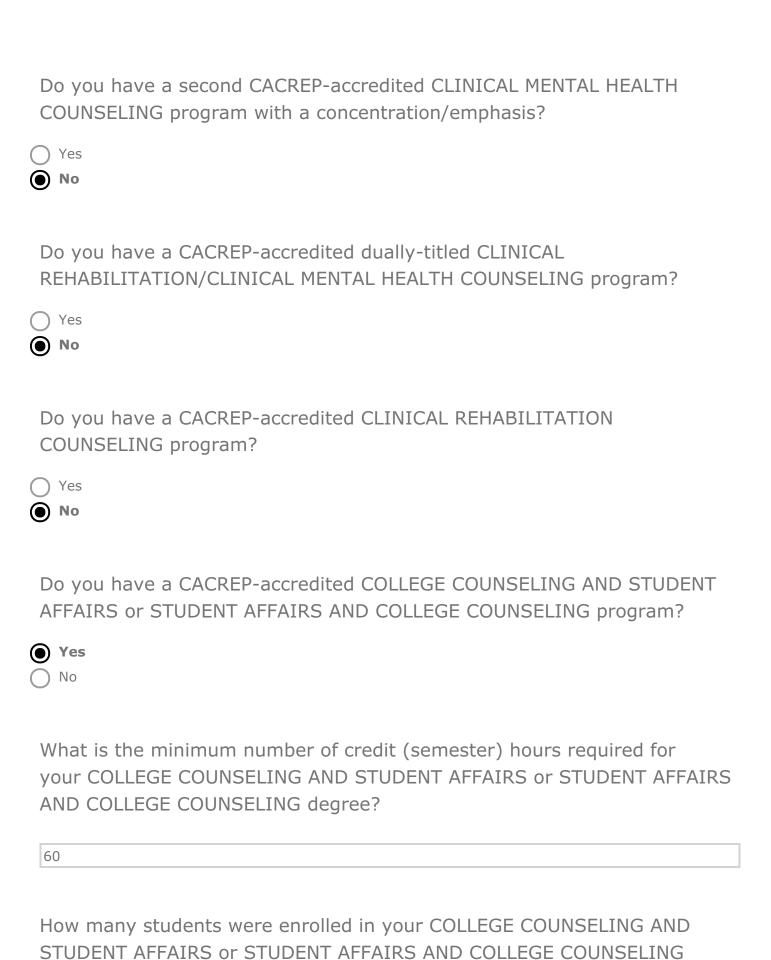
How many students graduated from your CLINICAL MENTAL HEALTH

Percentage

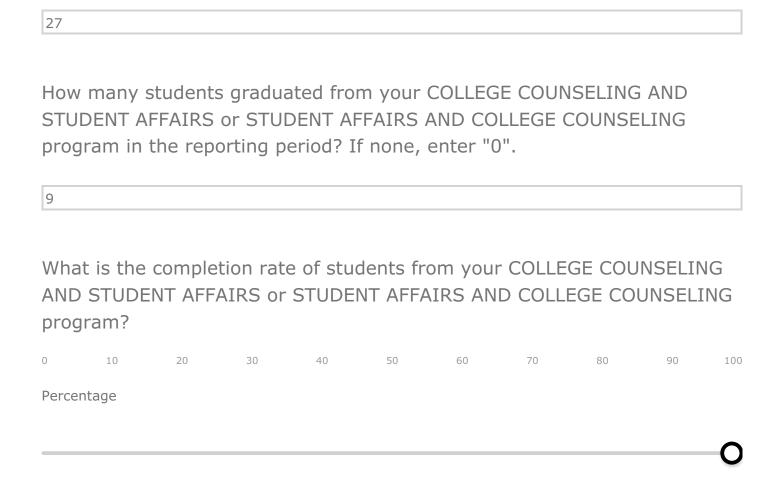
actively seeking employment?

20

30



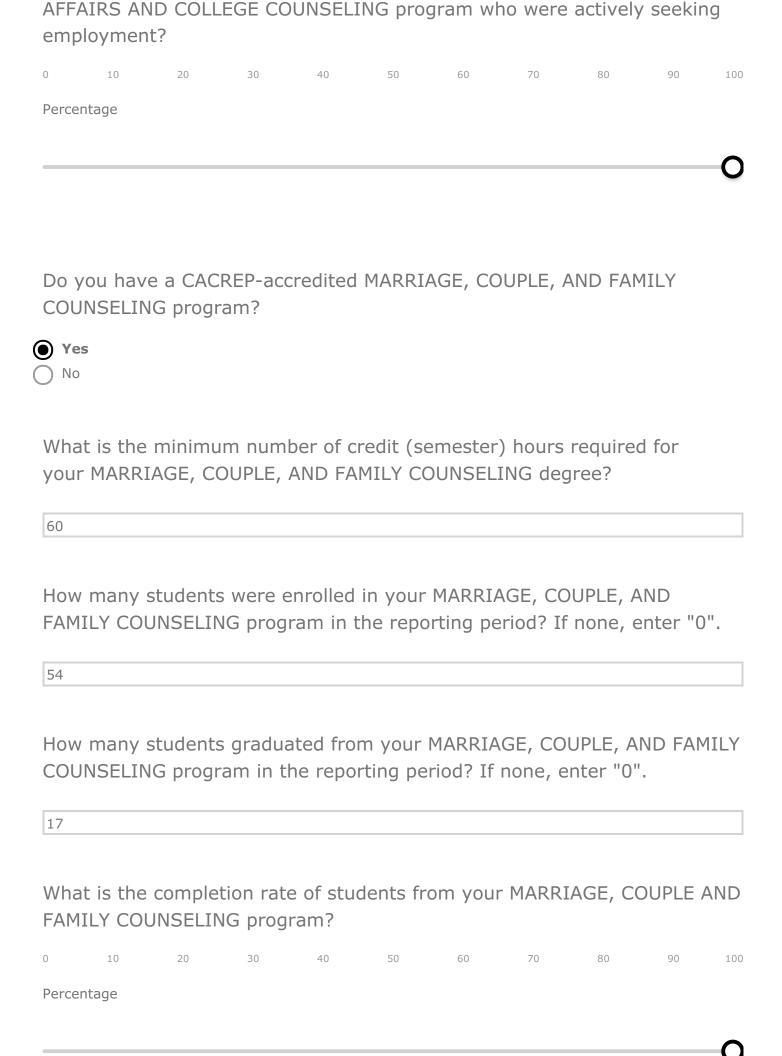
program in the reporting period? If none, enter "0".



To the best of your knowledge, what is the licensure [or certification] examination pass rate of students graduating from your COLLEGE COUNSELING AND STUDENT AFFAIRS or STUDENT AFFAIRS AND COLLEGE COUNSELING program?

No Exam
1-10%
11-20%
21-30%
31-40%
41-50%
51-60%
61-70%
71-80%
81-90%
91-100%

To the best of your knowledge, what is the job placement rate of graduates from your COLLEGE COUNSELING AND STUDENT AFFAIRS or STUDENT



To the best of your knowledge, what is the licensure [or certification] examination pass rate of students graduating from your MARRIAGE, COUPLE, AND FAMILY COUNSELING program?	
No Exam   1-10%   11-20%   21-30%   31-40%   41-50%   51-60%   61-70%   71-80%   81-90%   91-100%   To the best of your knowledge, what is the job placement rate of graduates	
from your To the best of your knowledge, what is the job placement rate of graduates from your MARRIAGE, COUPLE, AND FAMILY COUNSELING program who were actively seeking employment?	
0 10 20 30 40 50 60 70 80 90 10  Percentage	00
Do you have a CACREP-accredited REHABILITATION COUNSELING program?  Yes No	

Do you have a CACREP-accredited SCHOOL COUNSELING program?

\				la a	d:L / -		\		al 6 a	
			IM NUMI		•	emester	) hours	require	d for	
60										
	-		s were e riod? If i		-	SCHOO	L COUN	ISELING	G progra	am
24										
5			d? If nor			om vour	· SCHOO		NSELIN	G
What i	is the	comple	11()11 [ 41 6			OIII VOUI	501101		INDELLIN	
What i		comple	tion rate	or stu	uents n	, , ,				O
progra	im?	comple 20	30	40	50	60	70	80	90	
progra	im?					•	70	80	90	100
progra	im?					•	70	80	90	
progra	im?					•	70	80	90	
progra  Percenta  To the examin	best	20 of your	30 knowle	40 dge, wh	50 nat is th	•	ıre [or	certifica	tion]	

41-50%

71-80%							
81-90%							
91-100%							
To the best of your from your SCHOOL employment?							ites
0 10 20	30 4	0 50	60	70	80	90	100
Percentage							
referrage							
							$\sim$
							O
How many total app	nlications w	:					
CACREP-ACCREDIT enter "0".	'			•			
CACREP-ACCREDIT	'			•			
CACREP-ACCREDIT enter "0".	ED DEGREE	PROGRA	AMS in the	e reporting	ng perio	d? If no	ne,

Male

American Indian or Native Alaskan

51-60%

0 0 \*

Female

Non-Binary/Gender Fluid

Asian	мЯІе	Female	Non-Binary/Ğender Fluid
Black	2	4	*
Hawaiian Native or Pacific Islander	2	1	*
Hispanic	17	38	*
Two or More	2	8	*
Unknown/Other	4	3	*
White	10	23	*
International Student	2	3	*
Active Duty Military	0	0	*
Veteran	NA	NA	NA
With a Disability	NA	NA	NA

Do you have a CACREP-accredited COUNSELOR EDUCATION AND SUPERVISION program?

Yes No

Please select all programs offered by your academic counseling unit that are NOT ACCREDITED by CACREP.

Degree Program Name	
MS Counseling - Gerontological Counseling Specialization	
Certificate Program Name	
All degree programs are CACREP accredited	

Are you able to provide demographic information about FULL-TIME faculty members in your academic counseling unit?

Yes
No

faculty members in your academic counseling unit for each category below. If you are unable to answer for a particular category or do not have any students that identify with a particular category, please enter "0".

	Male	Female	Non-Binary/Gender Fluid
American Indian or Native Alaskan	0	0	0
Asian	1	0	0
Black	1	0	0
Native Hawaiian or Pacific Islander	0	0	0
Hispanic	0	1	0
Two or More	0	1	0
Unknown/Other	0	1	0
White	0	4	0
Veteran	NA	NA	NA
With a Disability	NA	NA	NA

The following questions relate to data CACREP is gathering that will inform the development of new services, policies and/or requirements. This data will be aggregated and will not be identifiable to any program.

Does your counselor education unit operate on a cohort model?

	Yes for Masters program
	No for Masters program
	Yes for Doctoral program
	No for Doctoral program
If	yes, how many years are expected to complete your Masters program?

If yes how many years are expected to complete your Doctoral program?

What is the formula you use when you calculate program completion rates
We report number of semesters to completion. Students who do not complete within the university seven year limit are considered non-completion although many of them return and complete.
In calculating your completion rate, do you include students who:
have withdrawn from graduate school completely?
switch from one counseling specialty area to another (i.e., MCFC to CMHC)?
transfer to another non-counseling graduate program?
are dismissed from the program for academic reasons?
are dismissed from the program for non-academic reasons?
Comments
Students who withdraw completely, transfer to a non-counseling program, or are dismissed for academic or non-academic reasons are not considered complete.
requirements at your institution or in your state?
We continue to expand and enhance our attention to cultural responsiveness in our curriculum and pedagogy including intersectionality and multiple aspects of marginalized identities.
Which existing CACREP services do you find valuable?
Resources on the CACREP website
CACREP Bulletin & Connection
Legislative alerts
Notice of Federal grants  Registrated staff point of contact
Other valuable services
Other valuable services
Which potential CACREP services would you find valuable?
Faculty job board
CACREP-only sessions at conferences
Virtual drop-in office hours with CACREP staff

Accredited-programs-only resources on the website (sample documents, teaching aids)	
Other suggested potential services	
Please provide a name and contact email address of the person	
completing this survey. This address will be used if the CACREP office has	
any questions about the information provided in this survey.	
Rebecca Toporek, rtoporek@sfsu.edu	
Final comments? Please share them below:	
	_

REMINDER: Programs/Student Outcomes must be made publicly available on your program's website. The information to be posted includes the following four data points regarding each of your accredited specialty areas: (a) number of graduates in the past year, (b) completion rate, (c) licensure or certification examination pass rate, and (d) job placement rate of students/graduates. Posting a URL link to your completed Vital Statistics Survey report will satisfy this requirement.

Once this data has been posted, send the URL link to the location on your website via email to cacrep@cacrep.org. If your program submitted a Vital Statistics Survey last year and you have previously posted program outcomes on the program website, you need to update your program outcomes report to reflect the most current data. If the URL link to the outcomes report changes when you update this information, you need to send a copy of the new URL link via email to cacrep@cacrep.org.

You will NOT have an opportunity to receive a copy of your completed survey later. If you want a copy of your completed report, please ensure that you click the arrow at the bottom of the page and download the PDF.



Powered by Qualtrics ☐